AGENDA

TIME	CATEGORY	SUBJECT	PRESENTER
0930	Pre-Brief	Reception and booking in	
1000	Introduction	Welcome	Col Matt Palmer
1010		Introduction to Ten Tors	Lt Col Tim Gilbert
1020		DNPA	Richard Drysdale & Kit Hancock
1030		Commoners	John Cooper
1040	Pre-Event	Administration	WO2 Pino
1045		Training	Lt Col Tim Gilbert ECM Lead Mr Andy Hodges
1115		Clothing & Equipment	Paul Jayes
1130		Moors Boots & 3Ps	Mr Tom Usher
1140		Registration	Mr David Harris
1155		Refreshments	
1220	The Event	Ten Tors Challenge	Lt Col Tim Gilbert WO2 Pino
		Jubilee Challenge	Maj lan Savage
		Jubilee Challenge Plus	Lt Col Tim Gilbert
1245	Post Event	Post Event	WO2 Pino
1250	Conclusion	Engagement	Lt Col Tim Gilbert
1300		Safeguarding	Lt Col Tim Gilbert
1310		Q&A	All
1325		Close	Lt Col Tim Gilbert
1330		Disperse	

TEAM MANAGERS BRIEF

HOUSE KEEPING

- Fire exit, muster at the carpark
- Toilets out of the hanger, turn right, walk up the hill, toilet block is on the right
- General questions:
 - Before the break
 - At the end of the briefings
 - Send questions to QR code (limited number)
- Team specific questions
 - After the TMB has concluded#
- Maps
- Gift your gear







WELCOME

COL MATT PALMER

DIRECTOR TEN TORS

OPENING ADDRESS







STRATEGIC OBJECTIVES

- Demonstrate the value of Ten Tors to Chain of Command and Stakeholders
- Broaden participation
- Achieve equal status for all challenges
- Attract sponsorship
- Quantify the military training value of Ten Tors
- Create and maintain the TT Handbook
- Develop a Communications Strategy
- Maintain a continual appetite to innovate
- Support increased cadet involvement

POLICY COMMITTEE MEMBERSHIP

- Director Ten Tors
- Ten Tors delivery team
- Director's Advisor
- Scrutineers
- Environmental Compliance Monitors (ECMs)
- Routes Lead
- DNPA
- Team Manager
- Duchy of Cornwall
- Education sector (x 3)
- SW Scout Association

REALITIES OF DELIVERY

- Huge oversubscription
- The pace of life in Defence
- Availability of personnel and assets (military and civilian)
- Dartmoor accessibility
- Enormous popularity and impact on community and infrastructure
- Ensuring safety and standards are maintained
- Social Media
- Protecting the special qualities and environment of Dartmoor

The Challenge:

How to move Ten Tors forward while maintaining its heritage



LT COL TIM GILBERT SO1 TEN TORS

TEN TORS OVERVIEW

WHAT

TEN TORS 25

UK's largest outdoor youth engagement event

TEN TORS CHALLENGE

- Team event
- 3 Distances set by age
- Saturday 0700 Sunday 1700
- 'Without outside assistance'

JUBILEE CHALLENGE

- Individual / Team event
- 4 Routes selected by Establishment
- Saturday 0730 1800
- Assistance as required

JUBILEE CHALLENGE +

- Individual / Team event
- 1 route
- Saturday 0730 Sunday 1100
- Supervised at all times



TEN TORS OVERVIEW

WHO

- 2800 participants
- 2000 Team Staff
- 1000 enablers
- 6000 spectators

WHEN

- Training Oct May
- W/E post-May Day BH
- 10 & 11 May 2025

WHERE

- Dartmoor Training Area
- Duchy and other owners' land
- Dartmoor National Park
- Dartmoor Commons

WHY

- Training benefit
- Social responsibility
- Engagement

MOD



SELECTION COMMITTEE – TTC

- 559 team requests for 400 spaces
- Allocated 464 teams and 25 reserves to 192 estb
- Committee decisions:
 - Estb capped at 4 teams
 - Out of area estb:
 - 4 estb within criteria
 - Allocated 1 team each
- Can change distance allocation until 30 Nov, email multiuser
- Reserve teams will be allocated when spaces become available, often end of Jan after payment window closes
- Withdrawing teams: you will not be penalised, the sooner the better



SELECTION COMMITTEE – JC & JC+

- 616 JC participants applied from 52 estb
- All allocated
- Distance allocation can be changed up to the event

- 28 JC+ participant requests from 8 estb
- Allocated 28 places
- Estb capped at 1 team of 4

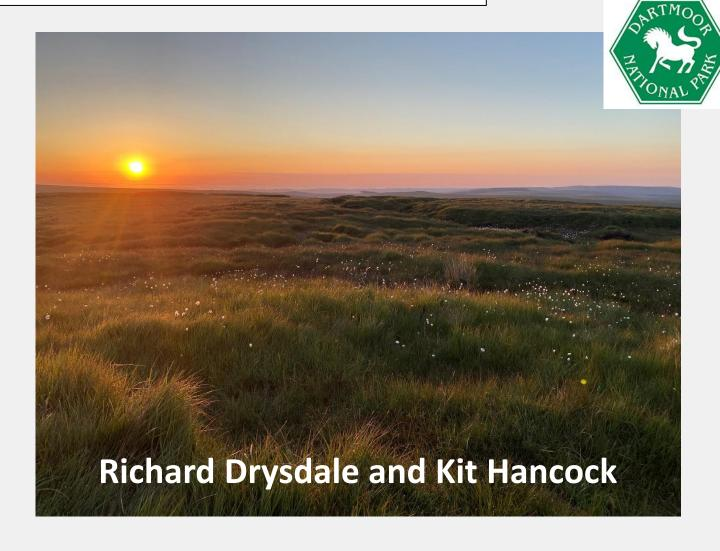


DARTMOOR NATIONAL PARK AUTHORITY





DARTMOOR NATIONAL PARK AUTHORITY





DARTMOOR NATIONAL PARK AUTHORITY



Love Moor Life – Ranger Code

Our Rangers care passionately about Dartmoor; it's a unique protected landscape with rare wildlife and free roaming livestock and ponies.



Keeps dogs under close control Close & latch gates behind you





Bag up litter and take it home

Use a campsite or check the website





Share the roads & bridleways

Don't feed the ponies







DARTMOOR NATIONAL PARK AUTHORITY



Love Moor Life – Ground Nesting Birds

Help us to Love Moor Life You can help to protect the wildlife and animals on Dartmoor by following the Ranger Code Follow the Ranger Code



DARTMOOR NATIONAL PARK AUTHORITY

DONATE FOR DARTMOOR – THANK YOU



Recreational Dartmoor

There are 450 miles (730 kms) of footpaths and bridleways across the National Park. Your donation will help maintain these recreational routes through path repairs, new signage and improved access.

Repairing Nun's Cross Path Relaunching the Two Moors Way Replacing stiles with gates



Natural Dartmoor

Dartmoor provides a home for a range of wildlife, and is also an important stronghold for some declining and threatened species. Your donation will help look after important habitats.

Helping the House Martin Conserving the Southern Damselfly Last stand of the Mountain Blackbird

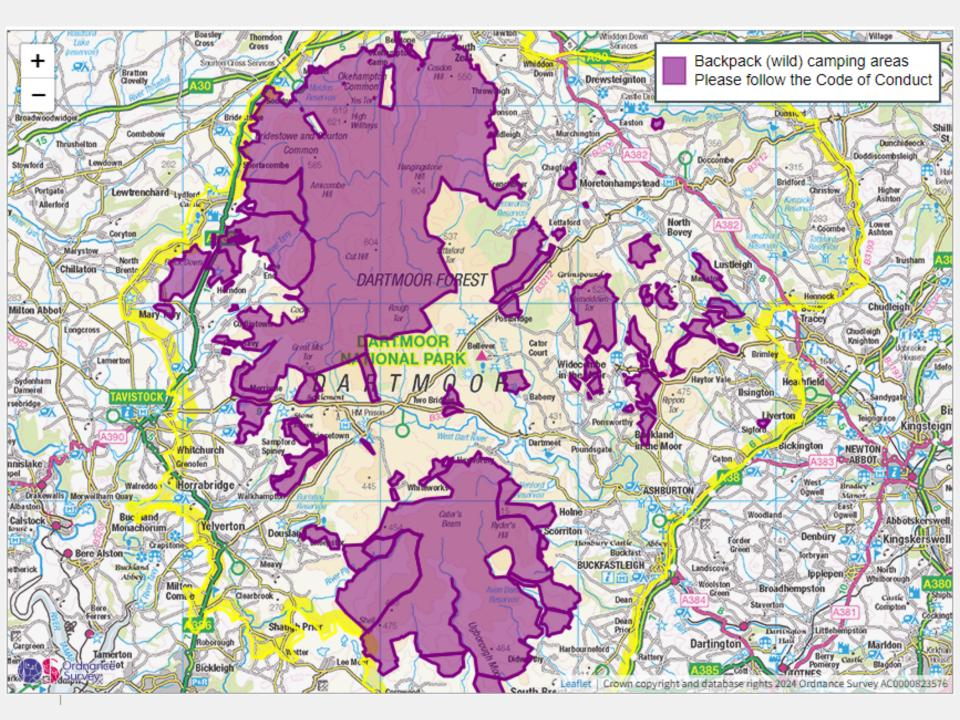


Historic Dartmoor

The archaeology of Dartmoor is very special and evidence of how people have lived, worked and died in this landscape for over 6,000 years can still be seen. Your donation will help conserve these amazing archaeological features.

Laser scanning
of stone crosses
Bringing Dartmoor
to the classroom
Preserving the
future of the past







MR JOHN COOPER EAST OKEMENT FARM











PRE-EVENT ADMINISTRATION

WO2 AVRIL PINO SO3 TEN TORS

PRE EVENT

ADMINISTRATION

- Ten Tors Team
 - SO1 Lt Col Gilbert
 - SO2 Maj Clutterbuck
 - SO3 WO2 Pino
 - Commander's Advisor Peter Harper
- TMB Registration form have you handed it in?
- Training on Dartmoor via website
- Website main source of information
- Emails swhq-tentors-mailbox@mod.gov.uk
 - Subject: 1111 Example School
- Articles for Ten Tors brochure swhq-tentors-mailbox@mod.gov.uk
- Payments 02 Jan 25 31 Jan 25. You will forfeit team place if payments are not on time (not going to chase)
- 'Where's to Quiz' downloadable from website











TRAINING

LT COL TIM GILBERT SO1 TEN TORS

TRAINING SCOPE

- Overview
- Training on Dartmoor
- Environmental Compliance Monitoring







TRAINING

RULES - HOE RESPONSIBILITIES

2. Head of Establishment (HoE). The HoE ... is responsible, on behalf of the employer, for the safety of their participants in training, although this may be delegated to a designated Team Manager (completed online via TM Dashboard).

The HoE must assure the Director Ten Tors that all the team management are competent and suitable for the role to which they are assigned.

By sponsoring an entry the HoE accepts responsibility for all participants' behaviour in training ... this includes individuals who are not members of their own establishment.

HoE Assurance to be completed via the dashboard before you can start training.



TRAINING

RULES - TM RESPONSIBILITIES

3. Team Manager. The TM, appointed by the HoE, is responsible for all aspects of their Team's training.

With the agreement of the HoE, the TM may delegate training and other duties to competent and qualified Training Event Leaders, deputies and assistants.

Prior to the start of a Challenge, the TM is required to assure the Director that all participants ... are sufficiently trained [and] physically prepared... to complete [their Challenge] unaided even in adverse conditions.



TRAINING RULES - OVERVIEW

- **22. [General] Requirement.** The Challenges are demanding expeditions. Thorough preparation and training are essential to complete the Challenges safely. The HoE is responsible, through their TM, for the conduct of training. The MOD accepts no responsibility for safety in training.
- **24. Incidents.** The Ten Tors Secretary, or at weekends the Ten Tors Duty Officer, is to be informed within 48 hours of any incident in training that:
 - a. Involves the emergency services.
 - b. Results in hospital treatment.
 - c. May result in media coverage.
 - d. May lead to complaint from a 3rd party.



TRAINING RULES – TTC

- **16. Individual training requirement.** Before the Event participants must complete a structured and progressive programme of training which includes as a minimum:
 - a. 4 days of training on Dartmoor.
 - b. 2 nights of wild camping on Dartmoor.
 - c. Experience of walking in an unsupervised group.
- 17. Team training requirement. In addition to the above, Teams must:
 - a. Be sufficiently trained, physically prepared and suitably equipped to enable the team to operate safely on their own and complete the Challenge unaided even in adverse conditions.
 - b. Train as a team on at least one expedition noting that best practice would be to conduct regular training as a defined team. Last minute composite teams are not permitted.



TRAINING

RULES – GREEN CARD

TEN TORS 2024 - 25 GREEN CARD RULES FOR TRAINING ON DARTMOOR

These Rules must be followed by ALL those involved in training for Ten Tors and a copy must be carried by every walking group.

MOD, Ten Tors, and DNPA officials monitor training to ensure compliance.

Ignoring this Card may debar teams and establishments from the Event in this and future y

Establishment Name & Code: .

Training Event Leader's Name and Phone: .

Off Moor Controller's (if applicable) Name & Phone:

Ten Tors Duty Officer (TTDO) - weekends 8 Oct to Event only:

Headquarters Dartmoor Training Area (HQ DARTA) - all year:

General

01837 657 2

- . The Dartmoor National Park (DNP) Byelaws are to be obeyed at all times.
- The TM is to ensure that the Ten Tors Secretary, or (if over a weekend from 12 Oct to the Event) the TTDO, is informed within 24 hours of any incident as detailed in the Rules.
- Establishment Codes are to be displayed on two A4 panels which are easily visible to ground observers.

Planning

- TMs are to minimise the environmental impact of training, for instance by selecting locations other than
 the tops of tors as checkpoints or making maximum use of Public Rights of Way (PROWs) and existing
 paths. Consider training on areas other than Dartmoor.
- . All maps must show Out Of Bounds (OOB) areas as detailed in the Annex A to the Rules.
- During the training period, other areas may be designated as OOB: ensure you check the Ten Tors website when planning training.
- Base camps are not permitted on the open moor. TMs must arrange for these to be located at
 established campsites or, with the landowner's permission, on private land. Details of landowners
 prepared to permit camping are on the <u>Enjoy Dartmoor, Visit Dartmoor and <u>Ten Tors</u> websites.
 </u>
- · From 12 Oct 24 onwards:
 - TMs are to inform the Organisers at least 3 days in advance of training using the TM's dashboard; this is to assist with training compliance and environmental monitoring. Although training is not checked or monitored for safety purposes a list of planned training is provided to the emergency services and DNP Authority (DNPA) to assist in the event of incident.
- . From 1 Feb 25 onwards:
 - Walking groups are limited within the North Moor (the area North of the Tavistock Two Bridges – Moretonhampstead road and west of the 68 easting) to no more than 4 days training for a maximum of 12 + 2 adults per allocated team eg. establishments with 3 teams participating are not permitted more than 42 walkers.
- There is to be no training on Dartmoor over the Easter weekend (18 Apr 21 Apr 25).

Vehicles

- Vehicles are to have the establishment's Code clearly displayed on the dashboard.
- All non-metalled roads (including the Okehampton Range Loop Road) are OOB to vehicles unless permission is given by the TTDO or HQ DARTA.
- Off-road driving is not permitted.
- Unless parking off the road with the permission of the landowner, only designated public carparks are to be used. Be considerate of others in public carparks and leave at least half of the area for public parking.
- Thoroughfares and gateways are not to be obstructed.

The National Park Byelaws prohibit overnight sleeping in vehicles in carparks or on roadsides.

Understand property rights

- All of Dartmoor is owned by somebody.
- Enclosed land is not to be used without the permission of the landowner unless it is a PROW or Countryside and Right of Way public access land.
- Commons and Access Land, as shown on Annex A, may be used for walking.
- Backpack camping is only permitted in the areas shown on the DNPA website.

Respect the Moor and its other users

· Tread lightly. Leave no trace. Give nature space

COMPLETE DETAILS

ted gaps.

- Do not disturb stones from moorland, dry stone walls or old buildings.
- . Do not pollute or obstruct streams rivers & leats they may be somebody's water supply.
- Take all litter home.
- Bury poo and toilet paper under at least 15cm of turf.
- . Do not disrupt or cause a hazard to traffic.

Prevent wildfires

- Wildfires can be devastating; do not light open fires or take naked flames near flammable areas.
- · Use cooking stoves carefully.
- Farmers are permitted to conduct controlled burning to manage vegetation between 1 Oct and 31 Mar; these types of fire will be under close supervision and over relatively small areas.
- Report all uncontrolled or suspicious fires to the Fire Service on 999 immediately.

Protect plants and animals

- · Avoid disturbing plants, wildlife, and livestock.
- Rare Bird Nesting Areas (RBNAs) must not be entered during the period 1 Mar 31 Jul except in emergency.
- Dogs must not be allowed to disturb animals.
- Do not feed or touch ponies or attract them to the road.
- Leave young or distressed animals alone.
- Report animals in distress or stray dogs to the Dartmoor Livestock Protection Officer on 07873 587561.

Camping

- Backpack camping locations are to be at least 100m from any building, road, or other backpack camping location and are to be within areas permitted on the DNPA website.
- Do not backpack camp in sight of a road or building.
- Backpack camping locations used for Ten Tors training must not contain more than 14 people.
- Keep noise to a minimum when camping remember that sound travels further by night.

Ranges

- The boundaries of the 3 Range Danger Areas are shown on maps and are marked on the ground by signs on red and white posts. When red flags or lights are displayed entry is forbidden. Guaranteed public access dates and 6 weeks' notice of firing are published on the MOD website.
- Unexploded ordnance surfaces occasionally; it may be dangerous so DO NOT TOUCH. Mark the area
 and give a grid reference and description of the object to HQ DARTA.





ENVIRONMENTAL COMPLIANCE MONITORING

MR ANDY HODGES LEAD ECM



WHY DO WE HAVE ENVIRONMENTAL COMPLIANCE MONITORS?







WHY DO WE HAVE TO COMPLY?

- You have applied to be part of a very long-standing event, with traditions, expectations and conditions attached.
- These expectations and conditions form the rules, which are there to protect the Moor, the people living on the Moor and the future of the event.
- The Rules For Training (Green Card) should be common sense for regular moorland visitors.
- The Challenges only exist with the agreement and support of Dartmoor stakeholders.
- As such, we need to minimise any negative impacts we as a group may have on those people and promote the positive role of Ten Tors.



WHAT SHOULD A MEETING WITH AN ECM BE LIKE?

- An ECM should approach and identify themselves
- ECMs are likely to ask where the group has been and where it's heading.
 - Ask to see maps with RBNAs correctly marked on them.
 - Ask about Green Cards: are contents known?
 - Check that the group is properly ID'd with Establishment numbers on two rucksacks
 - Green card is completed correctly and that the team know their emergency procedures.





WHAT SHOULD AN IDENTIFICATION PANEL LOOK LIKE?

A minimum of two identification panels are to be displayed at all times.









2023-24 TRAINING PHASE DATA

- 29 ECMs covered 19 weekends from Nov to April
- We spent a total of 165 days out, up from 137
- An average ECM day is 7-9 hours, most are part of an establishment's training team
- We met a total of 315 groups
- 269 groups were compliant, 85%, down from 86%





NON-COMPLIANCE – HOW NOT TO FAIL!

The following issues were the most prevalent:

- Green Card (Rules) knowledge;
- Groups not carrying Green Cards;
- Teams not showing Estb ID numbers;
- Gates being reported to be left open;
- RBNAs not marked on maps;
- Hi vis not being visible!
- Campsite etiquette



EVENT HOT SPOTS

The majority of infringements were:

- Steeperton Gorge downstream of Knack Mine Ford
- Around Postbridge road walking, Archerton, OOB field crossings
- River crossings NE of Higher White Tor

What are your teams experiencing during the training phase in these areas?





PAUL JAYS
ON BEHALF OF
SCOTTY (CHIEF SCRUTINEER)



SCRUTINEERS

- 31 Scrutineers, with a further 3 provisional, drawn mainly from RN and RAF
- Dynamic Safety of the Event, as well as setting standards of equipment and clothing
- 577 years of TT Experience
- Approx 1000 years of hill experience
- Collective skills include, mountain and hill qualifications, Mountain Rescue Team, Paramedics, youth/adult training and mentoring, DBS, First Aid etc



CLOTHING & EQUIPMENT ANNEX B

To ensure the **SAFETY** of participants and integrity of Ten Tors, an audit of 10% of teams will be carried out, on the Friday prior to the event, to monitor compliance with ANNEX B.



CLOTHING & EQUIPMENT ANNEX B

The Clothing and Equipment List, Annex B, on the TT website is primarily developed with **SAFETY** of the **INDIVIDUAL** and **TEAM** in mind, irrespective of the weather conditions.

MANDATORY minimum (can have more).

Make sure they know how and when to use it.



CLOTHING & EQUIPMENT ANNEX B

"Notwithstanding compliance with this list, the organisers **WILL** remove participants from a Challenge ... if they consider them to be unsuitably clothed or equipped to complete it in the forecast conditions, or if the TEAM or INDIVIDUAL is missing VITAL SAFETY related ITEMS from the list."



CLOTHING & EQUIPMENT TROUSERS

- Trousers wind resistant and quick drying
- In the last few years, changes have been made to the kit list to try and reduce the likelihood of **Tick Bites** and the potential to contract Lyme Disease and Tick-borne Encephalitis (TBE).
- Therefore, shorts and gym/yoga leggings are PROHIBITED from the Ten Tors Event.



CLOTHING & EQUIPMENT HEALTH



CLOTHING & EQUIPMENT HEALTH





WATER & WATER STERILIZATION

Water Container Recommend: Platypus-type with a separate hard bottle provides an effective system. Total capacity 2 litres minimum







WATER & WATER STERILIZATION

- Water Management
 - Two containers ensure sterilisation can be carried out while drinking supply maintained.
 - Ensure participants understand timing and doses of sterilization system used.
 - Annex B still applies to water management systems using nonchemical sterilizing methods.
- Participants will start with 2 litres of water. Recommended at least one litre in each container.
- Ensure individuals hydrated pre-Event start, during Event and Post Event
 - (iaw JSP375 Vol 1 Chap 41)



FOOTWEAR

Boots – with ankle protection and in good condition





CALORIES CALORIES

- Rations Arrange into meals.
 - Participants will have higher than normal calorie consumption, they must eat.
 - Calories equals energy which equals body heat.
- Emergency Rations high energy & sealed.
 - Must be able to be consumed without processing e.g. adding water, or heating up

CLOTHING & EQUIPMENT STATIC THERMAL LAYER

- Softshell
- Thick Fleece
- Primaloft
- Hydroloft
- Down



Know when to use it.



CLOTHING & EQUIPMENT PERSONAL

- Intermediate Layer Micro-fleece, sweatshirt etc
- Socks Pair Thick walking type
- Waterproof Clothing When to use it
- Whistle Know its use



CLOTHING & EQUIPMENT PERSONAL

- Survival Bag Know its use
- Personal Medication Ensure other Team members are aware of use and location, if required
- Rucksack Robust rucksack liner



TEAM

- TT25 Map with Bird Nesting areas and Out of Bounds
- Compass Lightweight Compass with min 10cm baseplate
- High Viz Surcoats knowledge how to use them on roads







Key points

10% Audit before event

Teams not complying with Annex B will be removed from event

The kit list is Mandatory and the Minimum

No shorts and gym/yoga leggings

Make sure they know how to get the best from their kit





MOOR BOOTS SCHEME

MR TOM USHER

DARTMOOR PRESERVATION ASSOCIATION

PRE EVENT

MOORS BOOTS

Moor Boots. Enabling access to Dartmoor for financially disadvantaged young people

2024

- 64 grant recipients
- £7,600 of kit provided
- (roughly) £120 per grant

2025- Process

- Immediate- Application flyer shared with TMs.
- Next week- Applications open Fri 18th via online form
- Pay and claim (mostly)
- Applications open until end of April
 '25



Why?

- Our charitable objects
- Campaigning for equal access to Dartmoor

What we ask in return

- Quotes
- Shares on socials
- VLOGs
- Liaison with our comms team



Pee, Periods, Poo

Teaching the skills and giving confidence for personal hygiene on Dartmoor

- Promoting leave no trace principals
- Removing the barriers that prevent young women accessing the moor.

The opportunity for TT teams

- Free group hygiene packs
- Free individual hygiene packs
- Teaching resources- complete set of instructional videos
- Referral to Girls Do Dartmoor programme via schools



Why?

- Reinforcing responsible use of the Moor
- Supporting equal access.

What we ask in return

- Quotes
- Shares on socials
- VLOGs
- Liaison with our comms team





David.harris@jcsys.co.uk 07506 729924

AGENDA JCSYS

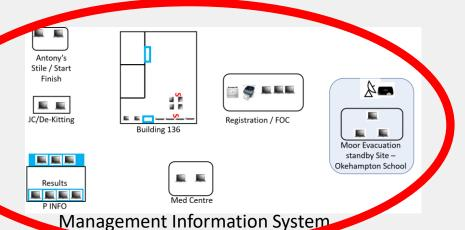
- JCSys support Ten Tors through:
 - Trackers on moor
 - Website in the cloud
 - Management Information System (MIS) points of presence
 - Highlight the importance of correct data in the MIS
- Tracking
- Website (for pre-registration)
- Management Information System
- Ongoing streamlining of Registration
 - Printing own control cards and wristband inserts
 - Self Help system at Registration
- Key Dates



INTRODUCTION JCSYS



Website



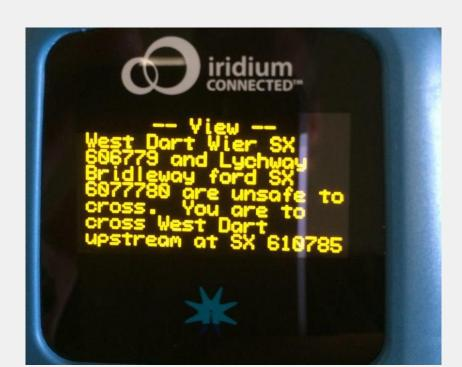
The Very May had the second of the second of

Code: RA
Beacon ID: XR-261
Name: 28th Kingswood Scout Group
OSGB: SX 6634 8270
Report Time: 5/11/2014 5:40:00 AM
Status: Normal
Condition: Running
Speed: Normal
Team Manager:Paul
77



TRACKINGS JCSYS

- GPS Location
- 2-Way Communicates via Iridium Satellite
 - Worldwide
- 2 Way Text Function
- Emergency Button
 - Sets off visual and audio alarms in Ops Room
- Positions NOT published until after the event



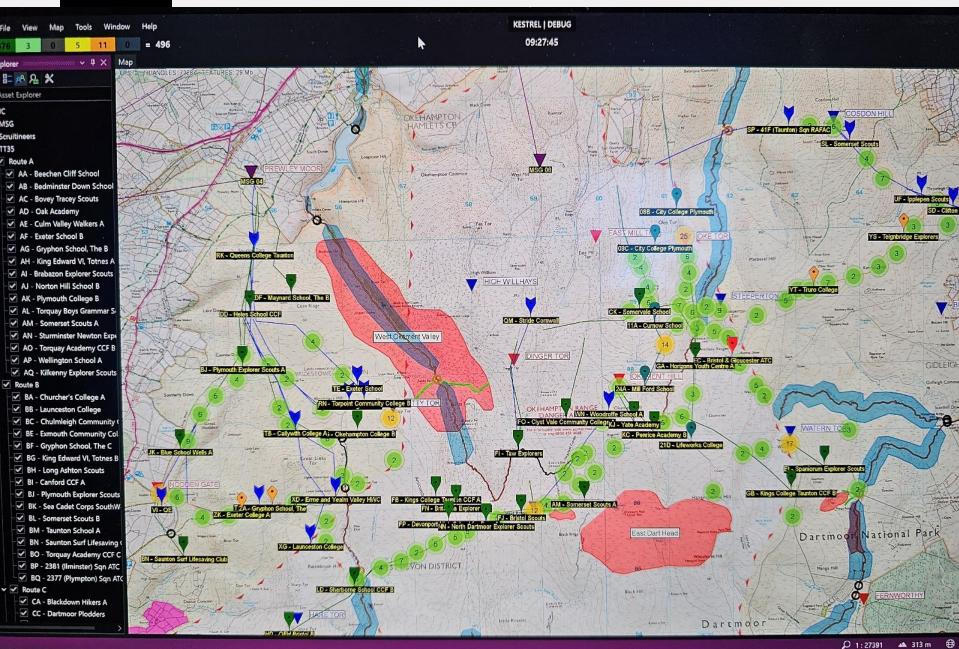




TRACKING

Q Search

Ø Ø 5 □ 6 0 0 N N N N



BEACON FAMILIARITY JCSYS

- 2023/4 Teams were not familiar with Beacon operation
 - Spurious Emergency call as opposed to manual position location
 - Many beacons handed in "Beeping" hence unread message
 - Poor location of beacon
- Video made available this year and played in Registration after beacon issue
- Questions, please ask when beacon issued.



WEBSITE JCSYS





About ▼ Ten Tors Challenge ▼ Jubilee Challenge ▼ JC+ ▼ Rules ▼ Information ▼ TM Dashboard

Dashboard · Log ou Dashboard

Welcome back, Avril.

Entry Submission

The list below shows the sections needing to be completed. A tick means the section has been completed, while a cross means the section awaits completion. If anything has changed since your establishment entered, please add or amend the information.

> X Manager details X Establishment details √ Team requests (no longer applicable) X Team Staff details X TM Assurances X HoE Assurances

Training

Date

Your recent training entries.

Type

No training entries

Participants

Engagement

Ten Tors Award Applications

Applications will be open from January 6th to April 1st.











Welcome to Ten Tors 2025

Welcome to the Ten Tors 2025 web site. You can look back on Ten Tors 2024 and previous years in the archive.

TT Secretary's Notices

Tue 1 Oct 2024 — Team Managers Briefing Saturday 12 Oct Okehampton Camp

Attendance at the Ten Tors 25 Team Managers Briefing (TMB) is mandatory.

Registration opens at 0930. Do not forget to bring a paper copy of the registration form for each challenge that your establishment is entering.

All new TMs must attend the TMB.

Those who have been a TM previously must have attended a briefing within the 3 years preceding this years event - if they have, a member of the Team Staff (who is registered on the TMs Dashboard) may attend in their place.

Establishments entering more than one challenge (TTC, JC and/or JC+) must send an attendee for each. Attendance at the TM's Brief is mandatory and failure to attend will result in establishments being de-selected from the event.

Headquarters South West

Event Director

Colonel Matt Palmer

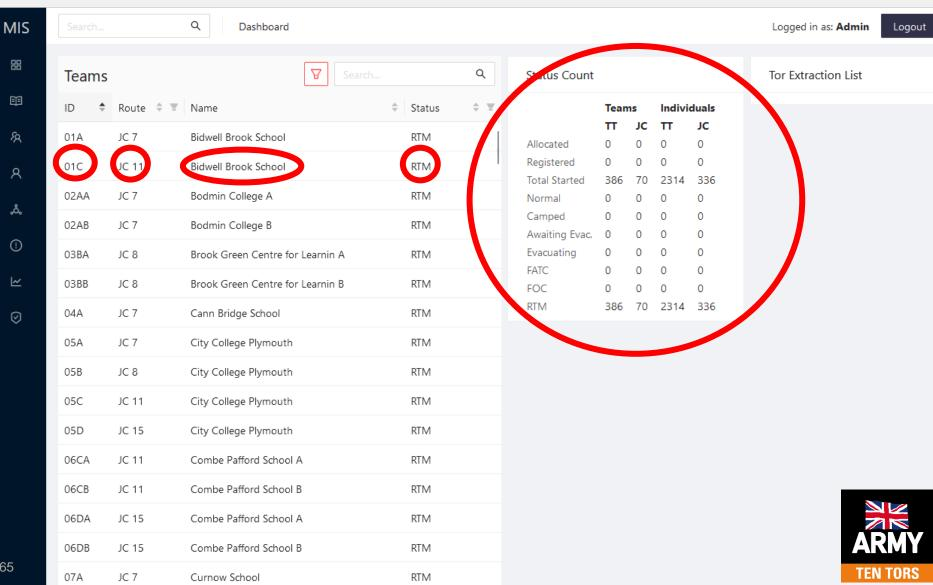


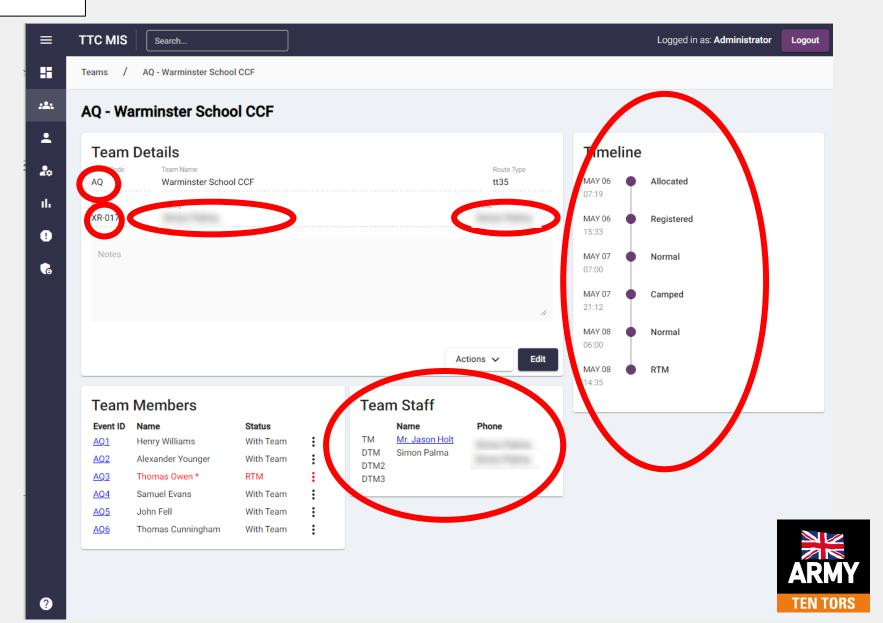
Event photos from Ten Tors 2024 can be found online at PhotoFit-TenTors-2024-Galleries. This includes free downloads from the Ten Tors Volunteer Awards Ceremony.

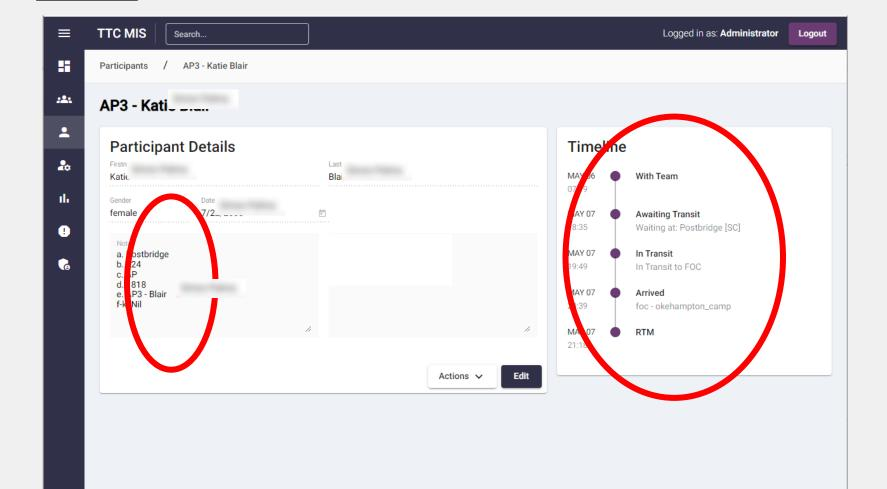
TT24 Safeguarding Policy

Ten Tors Brochure 2024

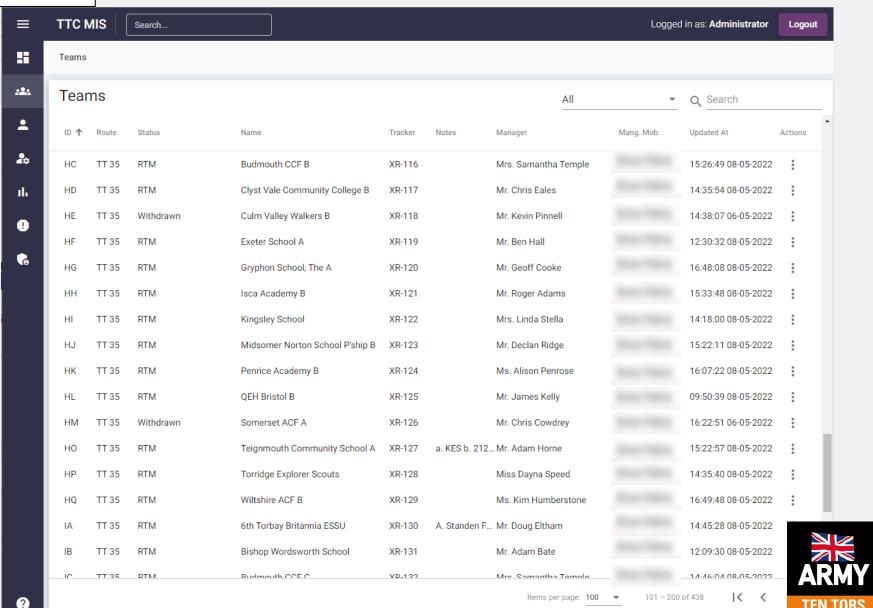




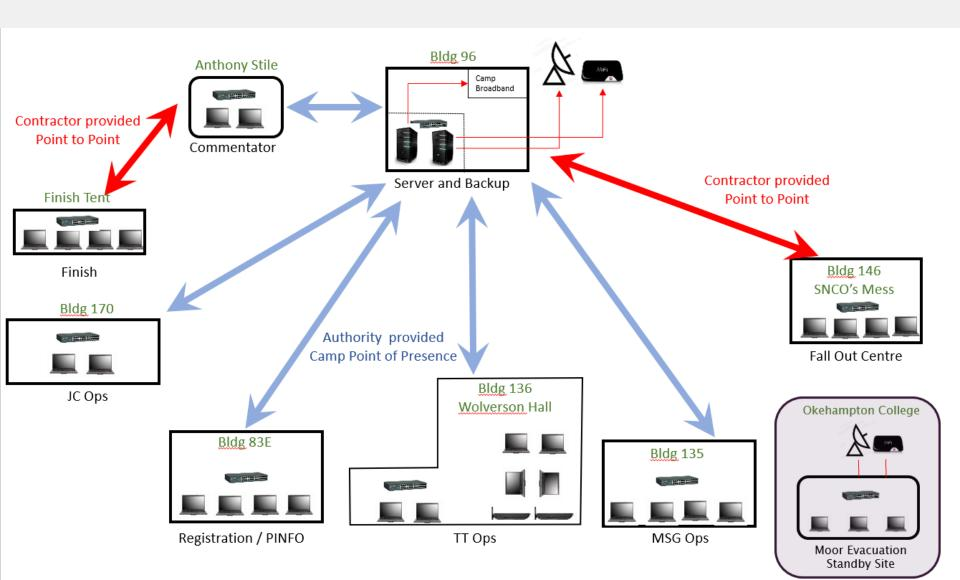








MIS POINTS OF PRESENCE JCSYS



Continuing with Online Process trialled 2022 with the Pre-Registration and Registration process updated

Documents and briefs to be accessed via the website:

- Safety Brief (inc Tracker Brief)
- Tent Panel (for 35 Mile TTC only)
- TMs' Certificate (electronically signed)
- Control Card
- Wristband Insert

Documents to be printed out by TMs

	TTC	JC	JC+	
Item				
Tent Panel (35 mile only)			_	
Control Card				Available from Tue 06 May 2025 at 0900 hrs
Wristband Insert				Available from Tue 06 May 2025 at 0900 hrs



REGISTRATION JCSYS

Venue will be signposted.

- TMs checked in on entry.
- Handover completed tent site location form.
- Collect replacement map if required.
- Check MIS team's details
- If no changes to team details, collect tracker and leave
- Self help area for change with laptops and MIS access.
- Registration and JCSys staff will be on hand to help



KEY DATES JCSYS

Entries Submitted, via Team Mangers	Mon 02 Sep 2024 to 2359 hrs Fri 27 Sep			
Dashboard	2024			
Selection committee results published, on				
website	Fri 04 Oct 2024			
Team Managers' Briefing, Okehampton				
Camp	Sat 12 Oct 2024			
	Thu 02 Jan 2025 to 2359 hrs Fri 31 Jan			
Payments, via Team Managers Dashboard 2025				
Pre-Registration, via Team Managers	Tue 01 Apr 2025 to 2200 hrs Thu 08 May			
Dashboard	2025			
Routes published on website	Tue 06 May 2025 at 0900 hrs			
Ten Tors Event, Okehampton Camp	Fri 09 May 2025 to Sun 11 May 2025			

Notes:

- TMs will be able to change their entry and reprint their control cards and wristband inserts until pre-registration closes 2000 hrs Thursday D-2
- Changes after this time can be sent to <u>SWHQ-TenTors-</u> <u>MAILBOX@mod.gov.uk</u> so that they can be actioned before Registration opens on Friday morning.





QUESTIONS

PLEASE KEEP QUESTIONS RELEVANT TO WHAT HAS BEEN PRESENTED SO FAR





REFRESHMENTS

BACON OR VEGAN SAUSAGE BUTTIES, TEA & COFFEE

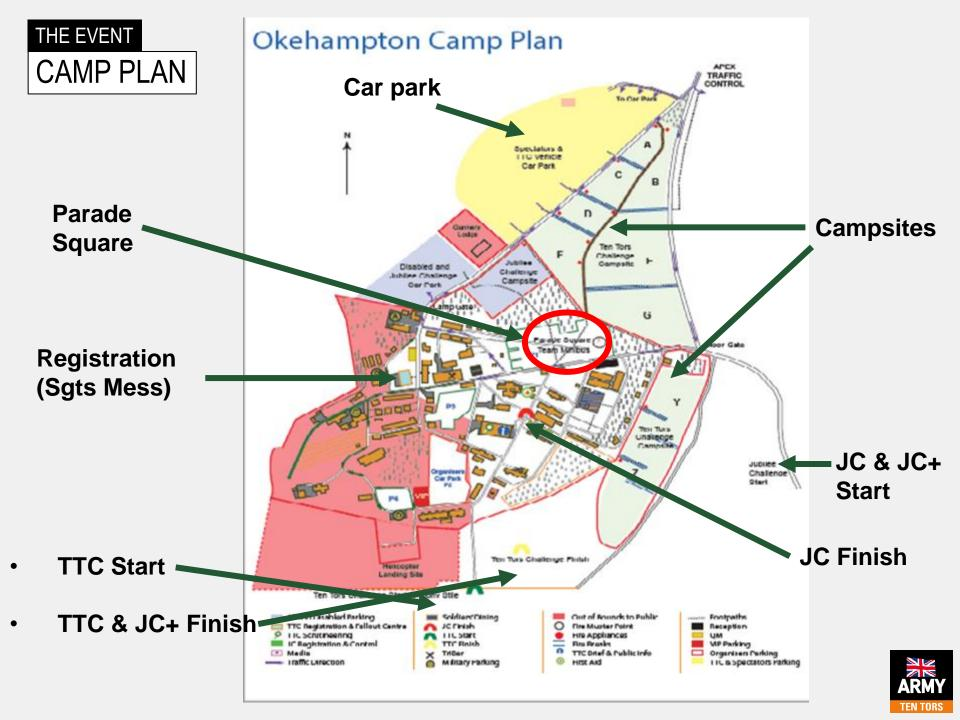
TOILETS – OUT OF THE HANGAR TURN RIGHT, WALK UP THE HILL, ON THE RIGHT

RETURN NO LATER THAN 1220 HRS PLEASE



THE EVENT – GENERAL INFORMATION

LT COL TIM GILBERT SO1 TEN TORS



THE EVENT

REVISED TERMINOLOGY

Withdrawals: formerly Dropout or Crashout

- Individual Voluntary Withdrawal (IVW): Individual Team Member chooses to withdraw at a SC.
- Individual Directed Withdrawal (IDW): Individual Team Member told they must withdraw by an enabler. Examples:
 - Medical opinion is that they cannot safely complete the challenge.
 - Scrutineer opinion is that their equipment will not allow them to safely complete the challenge.
- Team Directed Withdrawal (TDW): Whole team told they must withdraw by an enabler. Examples:
 - Medical or safety concerns for the whole team
 - Missed cut-off time
 - Less than 4 team members remaining due to IVWs or IDWs

Controls:

- Safety Controls (SC): no change
- Basic Controls (BC): formerly known as Check Points



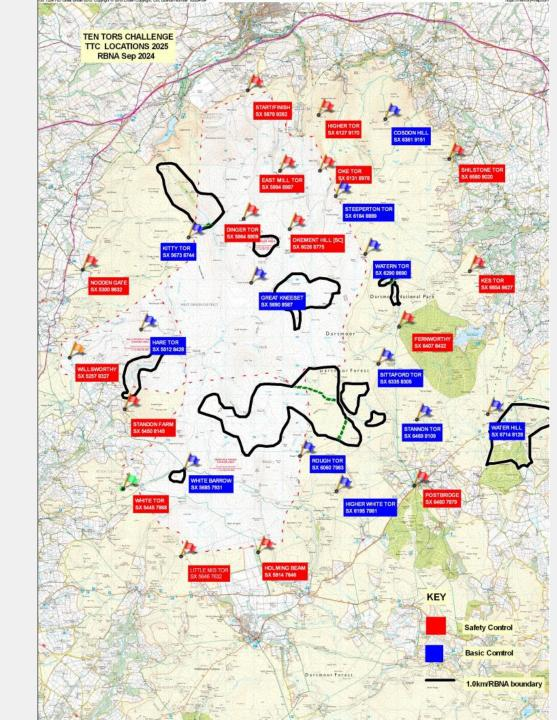


13 Safety Controls (SC)

- 13 support staff
- Medical post
- Road access
- All JC locations are SCs
- Will accept IVW

14 Basic Controls (BC)

- 4 support staff
- No road access
- Limited resources
- Cannot accept IVW



Ignoring these Rules may disqualify your Team or Establishment from this or future Ten Tors.

Final details for the Orange Card will be updated and published by 1 May 2025. The draft is available on the website.



Team Managers (TMs) and Staff are responsible for:

- The conduct and wellbeing of participants:
 - From arrival at Okehampton Camp until the start of the Challenge.
 - From handover at the Finish or fall out system until departure from Okehampton Camp.
- The conduct and safety of all involved with a Team including supporters.
- Ensuring that all those in the campsites, including visitors, are properly briefed. Visitors entering will receive basic safety information in the brochure issued to all drivers in the carparks.
- Issuing the Notice to Parents and Guardians and acting as the link between them and the Organisers.



Fire.

- Keep all designated routes in campsites clear and make sure that everyone knows where they are.
- Identify walkways to the designated main routes and liaise with neighbours to keep them clear.
- Minimise the number of gas and fuel containers in the campsites; spares are to be kept in the carparks.
- There must be at least 6m between any tent or camper van used for cooking and any other structure.
- Smoking is only allowed in designated areas; open fires (e.g. wood burners and BBQs) are forbidden.
- Establishments are to provide appropriate fire extinguishers.
- Generators are not permitted on the campsites so that emergency announcements can be heard.
- If there is a fire raise the alarm by shouting FIRE, FIRE, FIRE, call 01837 657267 and 999 and muster on the Parade Square. TMs are to report missing persons to a Steward.



Medical Assistance.

- St John Ambulance have mobile medical staff across Okehampton Camp during the Event that can be tasked by calling mobile number: (TBC two weeks from Event date)
- First Aid Posts are established across Okehampton Camp.

Vehicles.

- Drivers are to follow the directions of Traffic Marshals, use the one-way circuit and comply with the traffic circuit speed limit of 15 mph.
- Unloading and loading is only permitted in designated areas; Jubilee
 Challenge vehicles will only be allowed to enter the campsite in exceptional circumstances.
- Vehicles are to be parked in designated parking areas as directed. Vehicles that are illegally parked or causing an obstruction may be towed away or receive a fixed penalty notice from the Police.
- There will be NO vehicle exit from Okehampton Camp on Sat 0600-0700hrs.
 On Sun 1300-1900hrs all traffic leaving Camp will be directed onto the A30 westbound slip road.
- Camper vans are only allowed in designated parts of the carpark; caravans are not permitted.
- Please inform spectators first aid and likely traffic situation



Environmental Protection.

- Use the litter and toilet facilities provided and report any problems immediately.
- Showers are available for adult Team Staff only on Sat 0800 1500hrs in Building 91.
- Do not climb over fences or rest kit on them use the gateways provided.
 General safety.
- Teams or advance parties are not permitted to enter the campsites before Thu 0630hrs. Participants are not allowed to sleep within the campsite until 0900hrs on Fri.
- Establishments are to set up their own base within a campsite at Okehampton Camp; water, toilets, recycling and some catering is available, but otherwise Establishments must be self-sufficient. Please be considerate of others when choosing where to camp.
- Dogs must be kept on a lead, may only transit the campsite, and must not stay overnight in carparks.
- Flying drones is strictly forbidden due to the serious safety risks they pose to helicopters. Please tell spectators.
- TMs are to ensure that alcohol is consumed in a responsible manner; one member of staff must be able to take Safeguarding responsibility for their team at any point. Use What 3 Words for location within campsite.
- Keep campsite noise to a minimum from Fri 2200 Sat 0500hrs and Sat 2200 Sun 0700hrs.



Registration.

- Route allocation will be published on the TT website at 0900hrs on the Tue before the Event.
- TMs are to report to Registration on Fri 0900 1645hrs to:
- o Confirm that team composition and critical information is correctly recorded.
- o Complete and hand in the Campsite record (use of What 3 Words for TT24).
- o Media consent forms (online via the dashboard).
- o Collect the wristband holders, x2 rubbish bags, Tracker, opaque bag for mobile phone and a TT Map (if required).

WHAT3WORDS

o Add the river state to Control Cards.

Post Registration.

- Individuals are to be securely fitted with their personal ID wrist bands.
- TMs are to check maps are marked with **all** staffed locations supporting the JC, JC+ or TTC and all the detail contained in Annex A and Annex B to the Rules.
- TMs are to check teams' proposed routes for suitability and compliance with the Rules. TMs are to report any late changes to team membership at Registration on Sat 0530 0630hrs.



Safeguarding.

- The TM or Deputy TM member with photo ID, is to accompany participants to their start point by 0645 / 0715hrs.
- Either the TM or Deputy TM is to be contactable in Okehampton Camp and able to accept safeguarding responsibility at all times during the Event until all participants have been signed back.
- Participants (whether fall outs, crash outs, casualties or successful finishers) will
 only be signed back to the TM or Deputy TM with appropriate photo ID. In the
 event of hospitalisation responsibility will be handed over to the hospital and the
 TM or Deputy TM will be informed.
- If a participant has not been returned to the TM by Sat 1800 (JC) / Sun 1700hrs (TTC/JC+) they must report this to the Fall Out Centre to ascertain their location.

Conduct.

 Supporters and Staff must not interfere with the smooth running of the Challenge or compromise the unsupported aspect except within 500m of the start and finish where they may encourage and enthuse.

Post event.

 TMs are to inform the Organisers of any incident that occurs as a result of Ten Tors as detailed in the Rules.



Additional Rules for the Ten Tors Challenge.

Extraction Contingency.

To support contingency plans for extracting large numbers of participants off the moor from Sat 0700hrs until the Establishment's final departure from Okehampton Camp, any Establishment with more than one team in the TTC is required to:

- Designate a road legal minibus which is to:
 - Be insured to transport participants from any Establishment.
 - Remain parked as directed in Okehampton Camp.
- Ensure a qualified and DBS-checked adult is fit and available to drive at one hour's notice.
- Plan for both to be deployed across Dartmoor in support of the Event at the cost of the Establishment.

TMs Update. The Team Managers' Update on Sat 1800hrs will include critical safety information for the following day and thus attendance from at least one member of Staff per Team is mandatory.

THE EVENT

TEN TORS 2025 PINK CARD RULES FOR PARTICIPANTS

These Rules must be carried by the Team / Walking Leader and Deputy and followed by all participants.

Ignoring them may disqualify your Team or Establishment from this or future Ten Tors.

Final details for the Pink Card will be updated and published by 1 May 2025. The draft is available on the website.



TEN TORS 2025 PINK CARD RULES FOR PARTICIPANTS

Includes:

Emergency procedures

- If you are lost:
- If you have a casualty

Moorland hazards:

- Water crossings.
- Unexploded Ordnance.
- Adders.
- Ticks.
- Thunderstorms.



TEN TORS 2025 PINK CARD RULES FOR PARTICIPANTS

Cold Injury (Hypothermia).

- Extreme cold, violent shivering, stiffness, tiredness, increased heart rate and irrational behaviour.
- Stop, get under cover, replace wet clothing, rewarm slowly, add extra layers, give warm sweet drink or energy food; do not try to warm by rubbing limbs.

Non-freezing cold injury.

- Hands and feet suffer pins and needles and / or feel numb.
- Dry hands and feet, change socks and gloves, use foot powder, wriggle limbs and exercise.

Freezing cold injury.

- Cold, painful, tingling followed by numbness (including if moved) and mottled white and pink skin.
- Get into shelter; do not re-warm.

Heat illness (Hyperthermia).

- Nausea, vomiting, cramps, disturbed vision, agitation, dizziness and confusion.
- Stop, lie casualty in the shade, remove appropriate layers of clothing, and apply wet cloth to limbs and head. If conscious give water and elevate feet; if unconscious place in the recovery position.

In all cases of climatic injury request assistance immediately and be aware that others are also likely to be at risk.

N.B. Water self-replenishment and purification is the team's responsibility.



THE EVENT

RIVER CROSSING / ROAD CROSSING / OOBS AREAS

- Annex A (as per issued mapping).
- OOB Rivers & Roads are for the Event ONLY. However, in trg, all TMs to make sure participants are aware of the crossings state systems.
- Monitoring the routes walked by the Ten Tors Challenge teams helps the Organisers to check on safety and environmental compliance; eg monitor river crossings, teams risking road traffic collisions (by walking on unauthorised public roads), entry into Rare Bird Nesting Areas (RBNA), trespass on non-access land.

Out Of Bounds Areas:

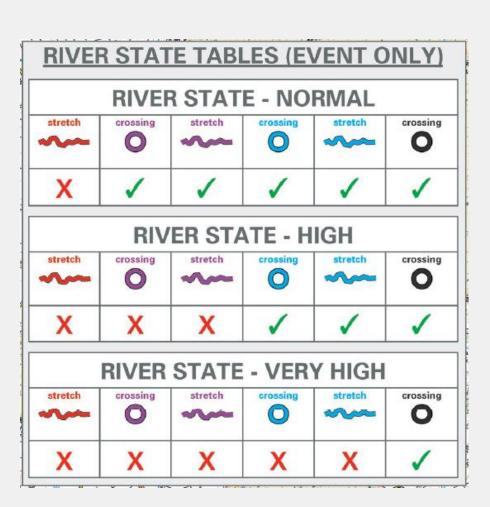
- Metalled roads and an area 200m either side unless designated as in bounds.
- Rivers (as per the River State) and Out Of Bounds Areas as shown on Annex A to the Rules – ROUTES/CROSSING POINTS MUST BE ADHERED TO - DISTANCES ARE CALCULATED BASED ON THIS.





REVISED RIVER STATE INFORMATION

- Previous river state system was difficult to brief and understand, therefore added unnecessary risks.
- No change to River and crossing point data, but notation on the map has changed significantly.
- Forget the previous system; it will make it easier to understand the new system.
- Do not use old mapping; it will cause potentially dangerous confusion.

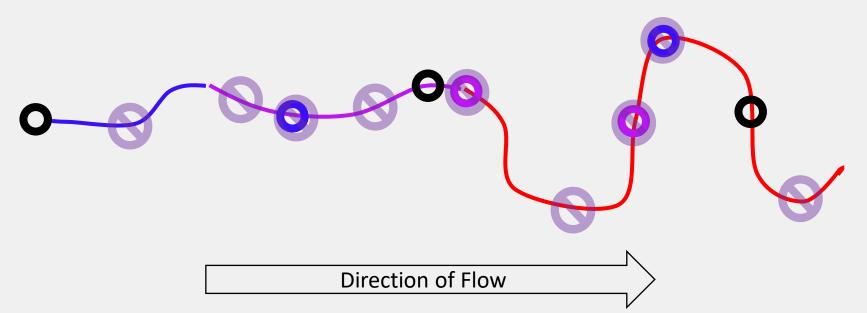






THE RIVER STATE DIRECTS WHICH RIVER STRETCHES AND CROSSINGS ARE UNSAFE AND THEREFORE OUT-OF-BOUNDS DURING THE EVENT

Very High High Normal



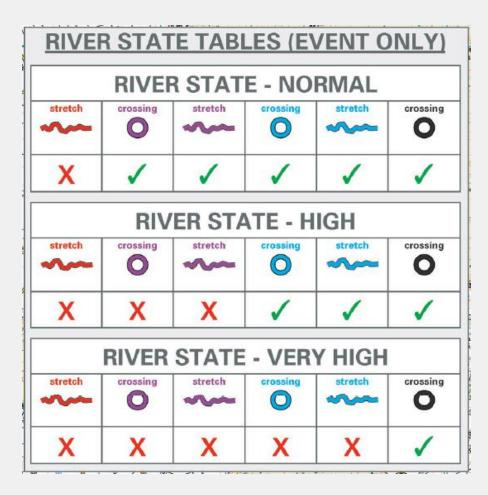




REVISED RIVER STATE INFORMATION

Forget the previous system; it will make it easier to understand the new system.

Do not use old mapping; it will cause potentially dangerous confusion on the ground.







TEN TORS SPECIFIC QUESTIONS?



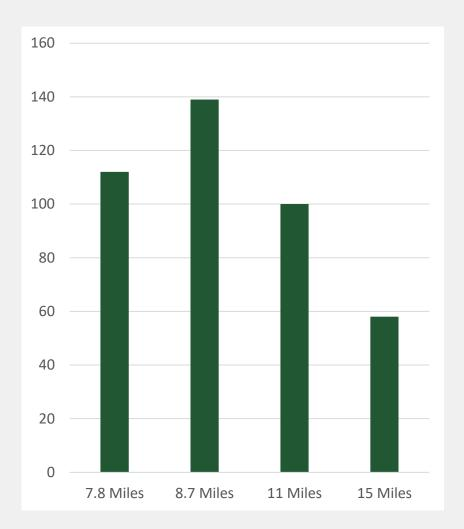
MAJ IAN SAVAGE



JUBILEE CHALLENGE

Specialist Challenge for those with a range of challenging conditions.

- Run by Exeter UOTC.
- Around 400 Participants.
- X4 Routes ranging from 7.8 miles to 15 miles
- OCdt shadows available if requested in advance
- Saturday only 0730 to Dusk



JUBILEE CHALLENGE - QUESTIONS

JUBILEE CHALLENGE FAQ:

- Individual or Team event?
- How to book campsite?
- What to do on arrival to Okehampton Camp?
- Help if required during the event?
- What medals do we get?
- What's at a checkpoint?
- Do we have trackers?
- What if someone can't attend on the day?
- What happens at the Finish line?

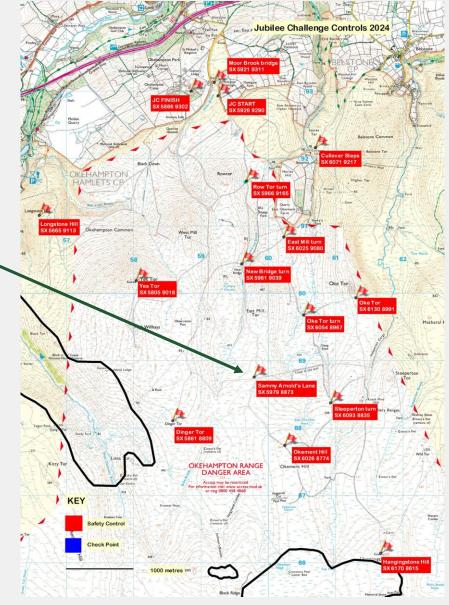


JUBILEE CHALLENGE - ROUTE

All 4 JC routes orbit around the central Range Road.

Okement Hill - Admin station.

D&C 4x4 and UOTC Vehicles





JUBILEE CHALLENGE - POC

JC Organisation points of contact:

- emellia.white243@mod.gov.uk
- ian.savage269@mod.gov.uk 07767055553
- ryan.marshall470@mod.gov.uk





JUBILEE CHALLENGE PLUS

- This Challenge is aimed at young adults with SEND[1] (i.e. SEMH, ASD, SpLD, etc.) who would find the Jubilee Challenge too easy, but the Ten Tors Challenge inaccessible due to their respective SEND. It provides an appropriately arduous Challenge across difficult terrain and in very changeable weather over at least 18kms, including an overnight camp.
- [1] Special Educational Needs and Disability (SEND), Social, Emotional and Mental Health (SEMH), Autism Spectrum Disorder (ASM), Specific Learning Difficulties (SpLD)
- Individual / Team event (max of 4 in a team, plus accompanying adults)
- 1 Route
- Sat 0730 Sun 1100



THE EVENT

JUBILEE CHALLENGE PLUS

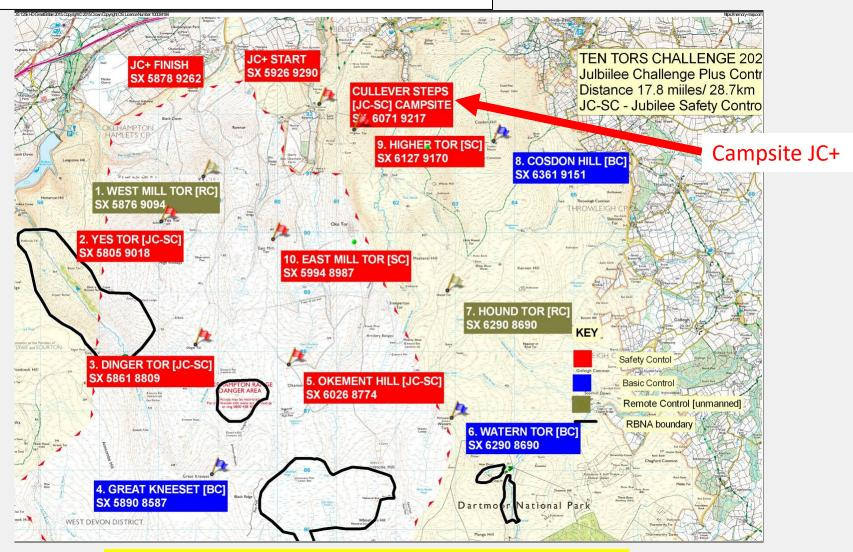
JC+ 25

- Now firmly established
- Individual / Team event (Max 4 in team)
- Min 2 team members
- 1 Route
- Supported overnight Camping new location
- Cannot depart campsite before 0800hrs on Sun
- Sat 0730 Sun 1100



THE EVENT

JUBILEE CHALLENGE PLUS CONTROLS



TMs please stay behind afterwards so we can meet you and answer any specific questions.



KEY EVENT TIMINGS

Date / Time	Event	Remarks
D-1 9 th May 0900 -1700 TTC 1100 -1800 JC/JC+	Teams register in Sgts' Mess	Please refer to camp layout to find it if needed.
1030	Engagement activities	Band, climbing wall, etc
D Day 10 th May 0645	TTC participants in place	Speech, guns, parachutists, etc
0700	TTC starts	No running!!!
0730	JC/JC+ starts	
1800	JC ends	
2000	35 Milers & JC+ camp	
2200	45 & 55 Milers camp	
D+1 11 th May 0600	SC and BC open	
0800	JC+ depart camp	
1100	JC+ ends	
1700	TTC ends	



POST EVENT ADMINISTRATION

WO2 AVRIL PINO SO3 TEN TORS

THE EVENT ADMINISTRATION

Car Parking:

- Payment for parking opens 01/04/2024
- 1 free vehicle pass per team as part of entry cost
- Spectators purchase online before the event print or show on phone
- Can be purchase on day of the event
- Plan for alternative wet weather park and ride details closer to the event



POST EVENT INFORMATION

- Survey Feedback from TT24:
 - Thank you for responses. Two key points raised:
 - Unavailability of water in both camping fields
 - Communication regarding enforced stops as part of heat illness management
- Please complete surveys after Event, gives valuable feedback, access via TM Dashboard & brochure
- Infringements not a witch hunt, but must be acknowledged
- Certificates



ENGAGEMENT

HQSW ENGAGEMENT BRANCH

ENGAGEMENT



ENGAGEMENT VILLAGE

Friday 9th May Opportunity for ALL participants to speak to Tri-Service Personnel and get hands on with In-Service Vehicles and Equipment Please encourage their attendance















SAFEGUARDING

NATHAN DITTON
DESIGNATED SAFEGUARDING LEAD



Safeguarding is Everyone's Responsibility

- Policy. Available on TT Website, it essential that this is read and understood.
- Roles. TT provide personnel from Army Cadet Safeguarding Hub to deliver event Safeguarding leadership, BUT it is essential that TMs partner.
- TMs. Must ensure adults are trained, prepared, deploy and able to support TT safeguarding team throughout and are able to take safeguarding lead following weekend.
- Reporting. Safeguarding Reports can be submitted via form in TT Safeguarding Policy, BUT TT Safeguarding leads will respond to any issues identified through TT Ops Room. Then link at earliest opportunity with relevant team's Safeguarding Lead.



Safeguarding is Everyone's Responsibility

Safeguarding Timeline. TMs lead safeguarding responsibility until start day. Military Safeguarding team take leadership during event BUT must be supported by TMs.

Information Sharing/Communication. It is essential that proactive information sharing occurs. TT Safeguarding team should be made aware of any potential safeguarding issues re participants prior to and during event.

Post Event. TT Safeguarding Team will report incidents to participant organisations, Designated Safeguarding Leads (DSL) and if required statutory authorities.





TONY CLARK AWARD

LT COL TIM GILBERT

Awarded to the person who has gone far above and beyond what is expected of them for the benefit of Ten Tors.

- This may be over one year or multiple years and should consider what the individual would be expected to do, and what they have delivered.
- The individual may be a volunteer, member of the military, contracted staff, team staff, or exceptionally a participant.
- Submission should be no more than 250 words.
- Deadline for submissions is 14 days prior to the start of Ten Tors.
- Late submissions will not be considered.
- Director Ten Tors will decide the recipient based on a short list of no more than 5 submissions.
- The shortlist will be drawn up by the Ten Tors Team.



CONCLUSION

Q&A



CLOSE CLOSE

- Strapline:
 - 1 entry per establishment
 - Winner on medal ribbon
 - Closes 13/12/2024

- TT26 date
 - May 9 11 2026
 - Trial April 25 27 2026
- Gift your gear
 - Rohan active wear
 - Hangar next door



Strapline competition - entries close 13/12/2024



Ten Tors weekend date change.

